

Classic Radionuclide $^{188}\mathrm{W}/^{188}\mathrm{Re}$ Generator (Experiments, Design and Construction)

Marcin Konior* and Edward Iller

National Centre for Nuclear Research, Radioisotope Centre Polatom, 05-400 Otwock, Andrzej Sołtan 7, Poland

Abstract

Rhenium-188 belongs to the group of beta-gamma emitters. A radiometric characteristic of radiation emitted by Rhenium-188 creates advantageous conditions for medical applications of this radionuclide. The Radioisotope Center Polatom Poland has developed and implemented the technology for routine production of carrier free ¹⁸⁸Re. A production line for the preparation of sterile, isotonic solution carrier-free ¹⁸⁸Re sodium perrhenate (VII) has been constructed. On the basis of collected experiences, the manufacturing of ¹⁸⁸W/¹⁸⁸Re generators, in which chromatographic column is loaded with alumina has been established. At the present time the generators with activity of 3.7-37 GBq are available.

Keywords: 188W/188Re generator; Rhenium-188; Radioisotope generator

Introduction

Rhenium-188 is an important beta-gamma emitter, which emits beta particles with an average energy of 784 keV and a maximal energy of 2.11 keV as well as gamma photons with energy of 155 keV (15%) and a half-life time of 17 hours. There are important properties which make this radioisotope of interest for clinical use. The beta particles have a penetration range in soft tissues of about 8-10 mm which is convenient for the destruction of tumor tissue. In addition the gamma emission permits quantitative gamma camera imaging for evaluation of biokinetics and dosimetric estimations.

Rhenium -188 exhibits chemical reactivity similar to technecium-99m and can be converted to chemical forms required for preparation of various therapeutic radiopharmaceuticals.

A number of important therapeutic applications of rhenium-188, which have been developed over the two decades, have demonstrated uses of rhenium-188 as a cost effective alternative to more expensive and/or less readily available therapeutic radioisotopes. Clinical trials include the use of ¹⁸⁸Re-HEDP and -DMSA for the treatment of metastatic bone pain and various ¹⁸⁸Re-labeled HDD/Lipiodol and DEDC/Lipiodol agents for radioembolytic therapy of Hepatocellular Carcinoma (HCC) [1-12].

More recently, the use of ¹⁸⁸Re colloid for radionuclide synovectomy has been found effective for treatment of refractory disease [13-15].

Rhenium-188 is produced from the decays of tungsten-188. The ¹⁸⁸W parent is obtained by double neutron capture of ¹⁸⁶W in a nuclear reactor following the reaction scheme:

$${}^{186}W \xrightarrow{n,\gamma(\sigma=3,9b)} {}^{187}W \xrightarrow{n,\gamma(\sigma=4,b)} {}^{188}W \xrightarrow{n,\gamma(\sigma=2,b)} {}^{189}W$$

Because this reaction proceeds in two steps and the intermediary product 188 W is short lived (T $_{1/2}$ = 23,8 h), the reaction requires a thermal neutron flux >1°10¹⁵ n/cm². Such conditions are available at the SM in Dimitrovgrad the Russian Federation and HFIR in Oak Rige, Tennessee USA. In Figure 1 Dependence of 188 W specific activity versus time of irradiation and the flux of thermal neutrons is presented.

The radionuclide generator is an efficient and convenient device for obtaining ¹⁸⁸Re solution. Several types of ¹⁸⁸W/ ¹⁸⁸Re generators have been described in the literature in which different material, Dowex, zirconium oxides, alumina, tungstate of Zr, Ti, Co, Mo were used [13,16]. Some other sorbents with high content of tungsten such as gel

metal oxide composites, hydroxyapatites and Polymeric Zirconium Compounds (PZC), as well as new nanomaterials have been employed in the preparation of ¹⁸⁸W/¹⁸⁸Re generators also a simple electrochemical method for the separation of ¹⁸⁸Re from ¹⁸⁸W and obtained ¹⁸⁸Re suitable for radiolabeling biomolecules has been presented [17-24]. However the best elution efficiency was obtained when the aluminium oxide was applied for loading of the generator column [25-27].

Material and Methods

Laboratory works

In our experiments the adsorption of tungstate solution on two types of alumina (50-200 µm and 63-200 µm) were investigated for a wide range of pH from 9.7 to 2.5 and temperature values from 0 to 34°C. After loading of a generator column the alumina was activated using 0.9% NaCl in 0,001m HCl to obtain a final pH 3. Tungsten-188 in the form of tungstenic acid was slowly fed onto the column. After tungsten deposition, the alumina column was washed with 0.9% NaCl. Next the ¹⁸⁸Re was eluted with 0.9% NaCl. The obtained sodium perrhenate solution was purified and concentrated in the chromatographic system. The system consists of two columns with ion-exchange resins. The solution first passed through the column with cation exchanger AG-50W-X4 (Bio-Rad) resin, 200-400 mesh hydrogen form. The Ag+ cations deposited on the bed react with Cl⁻ anions to form unsoluble AgCl, whereas the Na⁺ cations replace H⁺. This column essentially "traps" all of the chloride anions. The second column is filled with the anion exchanger Sem-Pack Plus QMA Light resin. The 188 ReO, ions pass through the column and are trapped. The column is the eluted with 1-2ml of saline and concentrated solution of sodium perrhenate is obtained [26].

Production line to provide carrier-free rhenium-188

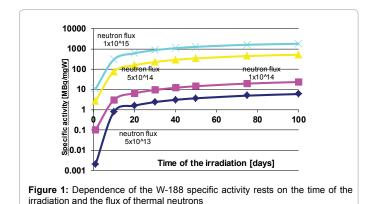
Based on the previously developed procedures for loading and eluting of the generator, and also taking into account the requirements

*Corresponding author: Marcin Konior, National Centre for Nuclear Research, Radioisotope Centre Polatom, 05-400 Otwock, Andrzej Sołtan 7, Poland, Tel: 482-227-319-80; E-mail: Marcin.Konior@polatom.pl

Received October 28, 2014; Accepted December 12, 2014; Published December 16, 2014

Citation: Konior M, Iller E (2014) Classic Radionuclide ¹⁸⁸W/¹⁸⁸Re Generator (Experiments, Design and Construction). Mod Chem appl 2: 143. doi: 10.4172/2329-6798.1000143

Copyright: © 2014 Konior M, et al. This is an open-access article distributed under the terms of the Creative Commons Attribution License, which permits unrestricted use, distribution, and reproduction in any medium, provided the original author and source are credited.



formulated for the final product, a production line for processing of sodium tungstate was constructed.

The line consists of five lead-shielded chambers in which the following operations are performed:

1. Unloading of active material

2. Preparation of $^{188}\mathrm{W}$ solution and loading of $^{188}\mathrm{W}$ solution onto the alumina column

3. Elution of ¹⁸⁸Re in the form of sodium perrhenate

4. Concentration of the elute and dispensing $^{\rm 188}{\rm Re}$ solution in to vials.

5. Sterilization and removal of vials from production line.

The ¹⁸⁸Re solution is recommended for medical applications as a precursor for radiopharmaceuticals production, therefore the air inside the production chambers must meet GMP purity requirements.

The air in chamber 1 and 5 should be classified as Class C. Also the air inside the room where the production line is installed should fulfil the D-class requirements of purity [28].

Quality control

An important aspect of the production is Quality Control of the final product, especially when the product is intended for medical purposes.

Radiochemical purity of eluated ^{188}Re perrhenate solution was evaluated by means of paper chromatography using 0.9% NaCl as a developing solution. Chemical purity was determined using ICP-Optical Emission Spectrometer (Optima 33000XL, Perkin-Elmer). Radionuclide purification of the eluates was checked by γ -spectrometry with HPGe detector, which included the overall assessment of radionuclide impurities related to the ^{188}Re activity and ^{188}W breakthrough. The quantitative specifications of sodium perrhenate (VII) solution are summarized in Table 1.

Radionuclide 188W/188Re generator

On the basis of our development study and availability of necessary facilities the production of 188 W/ 188 Re generators has been undertaken at the Radioisotope Centre POLATOM Poland. Aluminium oxide (Alumina A, ICN, MP Biomedicals) was stirred in deionized water and decanted several times until the supernatant was clear. The decanted alumina was then dried for 4 h at 80°C. Dry alumina (2 g) was loaded onto a column, with diameter of 7.5 mm and length of 40 mm, which was fixed on the top with a bed of glass wool and closed with rubber seals and aluminium caps. The column was autoclaved for 0.5 h at 121°C.

The tungsten oxide irradiated in SM nuclear reactor at Dimitrovgrad (Russian Federation) with specific activity of between 27 and 133 GBq per gram of tungsten is dissolved in NaOH and converted to sodium tungstate. Directly before the adsorption of tungstate on the generator alumina column, the solution of sodium tungstate is heated and sodium hypochlorite (0.5 ml NaOCl 0.5 M per gram of tungsten), 80% acetic acid (1 ml CH₃COOH per gram of tungsten) and 32% hydrochloric acid is added in order to lower the solution pH to 2.5. In Figure 2 the pH changes of sodium tungstate solution during acidification are illustrated.

The purpose of this operation is to transform the sodium tungstate into tungstenic acid solution at pH 2-3. The acid solution is slowly passed (flow 0.1 ml/min) onto the generator column placed in a lead shield. Under such conditions the adsorption of tungstenic acid solution on the alumina column achieved a value up to 99%. The column was washed with 20-50 ml of 0.9% NaCl solution (pH 5.0-5.5) at flow rate of 0.1 ml/min in order to remove the unbound ¹⁸⁸W. Two methods were evaluated for the elution of the generator. The first involves use of a peristaltic pump to pass saline through the generator column under positive pressure. Application of this solution enables as to join a few generators and increase the total activity of rhenium solution up to 74 GBq. In the second method the vacuum technique was applied. The saline is removed at the generator column outlet under negative pressure using evacuated vials as in the ⁹⁹Mo/^{99m}Tc generator which is a simple and reliable method. The example of the elution profile of a generator is shown in Figure 3.

Results and Discussion

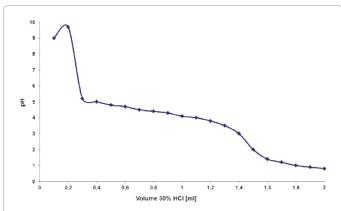
As observed from the data of Figure 3, 99% of ¹⁸⁸Re activity is collected in 2-3 ml of eluted solution. Such results allow obtaining of high specific activity ¹⁸⁸Re and indicate the possibility of avoiding of concentrated eluate post elution. Standard elutions of the ¹⁸⁸W/¹⁸⁸Re generator were performed using 8 ml of saline solution (2 × 4 ml). Evaluation of the prototype generator has been conducted over six months.

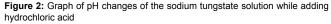
As shown in Figure 4, maximum activity of ¹⁸⁸Re we can be obtained after 72 hours from the previous elution, but an elution yield of 60% is available after 24 hours. In the case of consistence in eluate of considerable amount of ¹⁸⁸W (breakthrough) the obtained solution could be purified by adsorption of tungstenic anions on additional alumina columns. In our experiments the ¹⁸⁸W concentration in

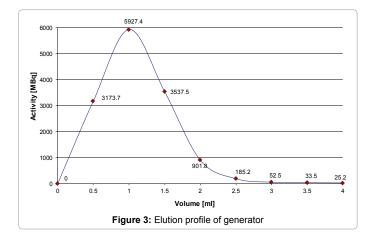
Tests	Requirement Method	
Identification Characters Identity Gamma-ray spectrum	colourless, clear solution Presence of specifics γ lines: E γ =155.06 E γ =477.96 E γ =633.00	Visual inspection Gamma-ray spectrometry
pH	5.5-7.5	Potentiometry
Radionuclide purity	>99.9%	Gamma-ray spectrometry
Radiochemical purity	≥ 98%	Paper chromatography
Chemical purity	Not more than: 5 ppm Pb, Al, Ba, Ni 10 ppm B, Zn 15 ppm W 20 ppm Si, Mg, Ca	ICP-OES
Sterility	Sterile	Direct inoculation
Bacterial endotoxins	<0.125 EU/ml	LAL test

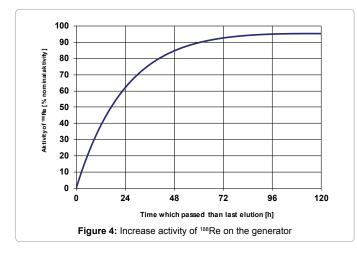
 Table 1: Specifications of 188Re sodium perrhenate (VII) solution

Page 2 of 4









sodium perrhenate did not exceed 10.0 ppm; therefore the application of a purification column was unnecessary.

Table 2 compares the requirement parameters of eluates and obtained data during examinations of Polish ¹⁸⁸W/¹⁸⁸Re generators are listed. In the Figure 5 the cross section of ¹⁸⁸W/¹⁸⁸Re generator is presented. Table 3 presents the technical parameters of the generator. All plastic parts which are used for generator construction were examined for resistance to long-time irradiation of beta particles. For generators which allow us to obtain ¹⁸⁸Re solution with activity of 18.5 GBq, the radiation dose on lead shield is less than 1 mSv/h.

Conclusion

Radioisotope Centre Polatom, Poland to develop the technology for manufacturing of ¹⁸⁸W/¹⁸⁸Re generators. The production line for preparation of carrier-free ¹⁸⁸Re in form of sterile, isotonic solution of sodium perrhenate (VII) has been constructed.

The ¹⁸⁸Re sodium perrhenate solution is obtained from a single stationary generator or from a series of generators attached in tandem. The total activity of ¹⁸⁸Re eluate achieved value 74 GBq with radiochemical purity of 99.9%.

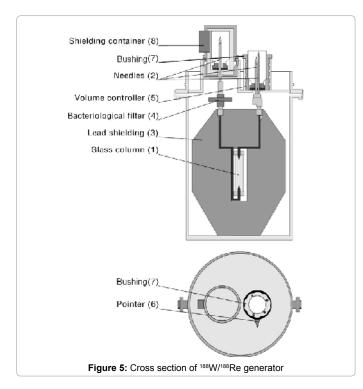
On the basis of collected experiences, during operations of the production line, the manufacturing of ¹⁸⁸W/¹⁸⁸Re generators, in using alumina has been established. At the present time, 37 GBq level generators are available, from RC Polatom. Maximum activity of ¹⁸⁸Re we can be obtained after 72 hours from the previous elution, but an elution yield of 60% is available after 24 hours. In the case of consistence in eluate of considerable amount of ¹⁸⁸W (breakthrough) the obtained solution could be purified by adsorption of tungstenic anions on additional alumina columns. The radiopharmaceuticals and radiochemicals containing rhenium-188 are used in clinical trials of cancer radioimmunotherapy, palliation of skeletal bone pain, endovascular brachytherapy as well as in the development of novel radiopharmaceuticals in pre-clinical stage. Its high energy beta radiation with soft tissues penetration range of about 8-11 mm is suitable for irradiation of medium or large tumors, while the low energy and abundance of gamma photons make the isotope suitable for quantitative gamma camera imaging for evaluation of biokinetics and dosimetric estimations. References

Paramete	r	Requirement	Result	Method
Radionuclide purity	188W	< 0.5 %	< 0.01 %	ICP-OES
	others	< 0.1 %	< 0.1 %	
Radiochemical purity		>98%	99,8%	
Chemical purity	Al	<10.0 ppm	5.5 ppm	
	W	<10.0 ppm	<10.0 ppm	
pH of the elute		4.5-6.0	5.0	potentiometry
Elution yield	in first 4 ml	>90%	98.0%	ionization chamber
	in first 8 ml	>95%	99.7%	IONIZATION CHAMDER

Table 2: Monitor	ring parameters of	f generator elute
------------------	--------------------	-------------------

Chemical form	sodium perrhenate Na ¹⁸⁸ ReO ₄ in 0.9% NaCl solution	
Nominal activity of ¹⁸⁸ Re	3.7 GBq-37 GBq (100-1000 mCi) 2 generators can be coupled serially to be eluted in a single procedure	
Elution yield	> 90 % of nominal activity in first 4 ml fraction of elute > 95 % of nominal activity in first and second 4 ml fractions of elute	
Radiochemical purity	> 98%	
Chemical purity	AI <10.0 ppm W <10.0 ppm	
Radionuclide purity	¹⁸⁸ W <0.5 % others <0.1 %	
pH of the eluate	4.5-6.0	
Weight of the generator	16 kg	
Expiration time	at least 6 months from the day of calibration	
Calibration	maximal 7 days after production	

 Table 3: Technical parameters of generator ¹⁸⁸W/¹⁸⁸Re



References

- Liepe K, Hliscs R, Kropp J, Runge R, Knapp FF Jr, et al. (2003) Dosimetry of 188Re-hydroxyethylidene diphosphonate in human prostate cancer skeletal metastases. J Nucl Med 44: 953-960.
- Zhang H, Tian M, Li S, Liu J, Tanada S, et al. (2003) Rhenium-188-HEDP therapy for the palliation of pain due to osseous metastases in lung cancer patients. Cancer Biother Radiopharm 18: 719-726.
- Kothari K, Pillai MR, Unni PR, Shimpi HH, Noronha OP, et al. (1999) Preparation of [186Re]Re-DMSA and its bio-distribution studies. Appl Radiat Isot 51: 43-49.
- Kothari K, Pillai MR, Unni PR, Shimpi HH, Noronha OP, et al. (1999) Preparation, stability studies and pharmacological behavior of [186Re]Re-HEDP. Appl Radiat Isot 51: 51-58.
- Bernal P, Ozorio M, Guiterrez C, Esguerra R, Cerquerra AM, et al. (2003) Evaluation of rhenium-188 lipiodol in the treatment of liver cancer: Experience in Columbia between 2001-2003. J Nucl Med 44: 176.
- Chaudakshetrin P, Osorio M, Somanesan S, Sundram FX, Padhy AK, et al. (2003) Rhenium-188 lipiodol therapy of liver cancer: optimization of conjugateview imaging of Re-188 for patient-specific dosimetry. J Nucl Med 44: 324.
- Paeng JC, Jeong JM, Yoon CJ, Lee YS, Suh YG, et al. (2003) Lipiodol solution of 188Re-HDD as a new therapeutic agent for transhepatic arterial embolization in liver cancer: preclinical study in a rabbit liver cancer model. J Nucl Med 44: 2033-2038.
- Sundra MFX, Yu S, Somanesan S, Jeong JM, Bernal P, et al. (2002) Phase I study of transarterial rhenium-188-HDD lipiodol in treatment of inoperable primary hepatocellular carcinoma-a multicentre evaluation. World J Nucl Med 1: 5-11.
- Jeong JM, Kim YJ, Lee YS, Ko JI, Son M, et al. (2001) Lipiodol solution of a lipophilic agent, (188)Re-TDD, for the treatment of liver cancer. Nucl Med Biol 28: 197-204.
- 10. Boschi A, Uccelli L, Duatti A, Colamussi P, Cittanti C, et al. (2004) A kit formulation for the preparation of 188Re-lipiodol: preclinical studies and

preliminary therapeutic evaluation in patients with unresectable hepatocellular carcinoma. Nucl Med Commun 25: 691-699.

Page 4 of 4

- Lambert B, Bacher K, De Keukeleire K, Smeets P, Colle I, et al. (2005) 188Re-HDD/lipiodol for treatment of hepatocellular carcinoma: a feasibility study in patients with advanced cirrhosis. J Nucl Med 46: 1326-1332.
- Liepe K, Kropp J, Runge R, Kotzerke J (2003) Therapeutic efficiency of rhenium-188-HEDP in human prostate cancer skeletal metastases. Br J Cancer 89: 625-629.
- Le Van So (2003) Preparation of titanium-tungstate gel based 188W/188Re generator. Proceedings of the Fifth National Conference on Nuclear Physics and Techniques, Ho Chi Min City, Vietnam. 22-28 April, 250-264.
- Shin CY, Son M, Ko JI, Jung MY, Lee IK, et al. (2003) DA-7911, 188Rheniumtin colloid, as a new therapeutic agent of rheumatoid arthritis. Arch Pharm Res 26: 168-172.
- Wang SJ, Lin WY, Hsieh BT, Shen LH, Tsai ZT, et al. (1995) Rhenium-188 sulphur colloid as a radiation synovectomy agent. Eur J Nucl Med 22: 505-507.
- Dadachov MS, Le VS, Lambrecht RM, Dadachova E (2002) Development of a titanium tungstate-based 188W/188Re gel generator using tungsten of natural isotopic abundance. Appl Radiat Isot 57: 641-646.
- Monroy-Guzman F, Badillo Almaraz VE, Rivero Gutirrez T, Galico Cohen L (2009) Development of inorganic adsorbents as matrices of generators for therapeutic radionuclides. IAEA Technical Reports Series No. 470, Chapter 16, 161-173.
- Dadachov MS, Lambrecht RM, Hetherington E (1994) An improved tungsten-188/rhenium-188 gel generator based on zirconium tungstate. J Radioanal Nucl Chem Lett 188: 267-278.
- Van So Le, Nguyen CD, Bui VC, Vo CH (2009) Preparation of inorganic polymer sorbents and their application in radionuclide generator technology. IAEA Technical Reports Series No. 470, Chapter 20, 217-229.
- Chakravarty R, Dash A, Kothari K, Pillai MRA, Venkatesh M (2009) A novel 188W/188Re electrochemical generator with potential for medical application. Radiochimica Acta 97: 300-317.
- Chakravarty R, Dash A, Venkatesh M (2009) Separation of clinical grade ¹⁸⁸Re from ¹⁸⁸W using polymer embedded nanocrystalline titania. Chromatographia 69: 1363-1372.
- 22. Chakravarty R, Shukla R, Ram R, Venkatesh M, Tyagi AK, et al. (2011) Exploitation of nano alumina for the chromatographic separation of clinical grade 188Re from 188W: a renaissance of the 188W/188Re generator technology. Anal Chem 83: 6342-6348.
- Iller E, Polkowska-Motrenko H, Lada W, Wawszczak D, Sypula M, et al. (2009) Studies of gel metal-oxide composite samples as filling materials for 188W/188Re generator column. J Radioanal Nucl Chem 281: 83-86.
- 24. Iller E, Wawszczak D, Konior M, Polkowska-Motrenko H, Milczarek JJ, et al. (2013) Synthesis and structural investigations of gel metal oxide composites WO₃-ZrO₂, WO₃-TiO₂, WO₃-ZrO₂-SiO₂, and their evaluation as materials for the preparation of ¹⁸⁸W/¹⁸⁸Re generator. Appl Radiat Isot 75: 115-127.
- Mikolajczak R, Zuchlinska M, Korsak A, Iller E, Pawlak D, et al. (2009) Development of a 188W/188Re generator. IAEA Technical Report Series No. 470, Chapter 17, 175-184.
- Knapp FF, Turner JH, Jeong J-M, Padhy AK (2004) Issues associated with the use of Tungsten-188/Rhenium-188 generator and concentrator system and preparation of Re-188 HDD, A report. Word J Nucl Med 3: 137-143.
- Lee JS, Lee JS, Park UJ, Son KJ, Han HS (2009) Development of a high performance (188)W/(188)Re generator by using a synthetic alumina. Appl Radiat Isot 67: 1162-1166.
- Iller E, Zelek Z, Konior M, Sawlewicz K, Staniszewska J, et al. (2007) Technological line for production of carrier-free 188Re in the form of sterile, isotonic solution of sodium perrhenate (VII). Trends in Radiopharmaceuticals (ISTR-2005) 1: 323-331.